

# National Resident Matching Program® (NRMP®)

The NRMP, also known as The Match®, is a non-profit organization that for more than 70 years has placed medical students and young physicians into the nation's clinical training programs. The Match ensures that a steady pipeline of highly qualified professionals is building the necessary skills to care for patients across the country through a process that is fair, equitable, efficient, transparent, and reliable.





2024 Main Residency Match

44,853

**Certified Applicants** 

4.4% increase since 2023

80.2%

Certified applicants matched to PGY-1 positions

41,503

**Total Positions** 

2.8% increase since 2023



PGY-1 positions filled\*

# **How We Make A Difference**

- NRMP data informs national trends in specialty preferences and reflects physician distribution across the U.S.
- NRMP research drives national conversations about bias in medical education and equity in population health.
- NRMP Matches have served more than 1.4 million applicants for both residency and fellowship training since 1992.



## How We Do It

- Applicants submit to the NRMP lists of programs ranked from most to least preferred of where they would like to train. At the same time, training programs submit lists of applicants who they would most like to train.
- Using a proprietary algorithm, the NRMP places applicants with their most preferred programs that also prefer them.
- Once matched, applicants and programs enter into a binding commitment for training. The binding commitment ensures the continuity and distribution of physicians into community-based and academic centers across the U.S.
- With a Match, applicants and programs are treated equally, and their preferences drive outcomes, thereby reducing bias and inequities in training selection.

### **Overall Placement Rates**

PERCENT CHANGE IN PLACED APPLICANTS SINCE 2023

US MD Seniors

Active Applicant Placement Rate

0.3% US MD Seniors

US Citizen IMGs

Active Applicant
Placement Rate
0.7% US Citizen IMGs

**US DO Seniors** 

98.5%

Active Applicant Placement Rate

10.2% US DO Seniors

Non-US Citizen IMGs

Active Applicant
Placement Rate
0.9% Non-US Citizen IMGs

# **Program Highlights**

**INCREASE IN NUMBER FROM 2023** 

- 1,128 more certified positions
- 125 more certified programs
- 719 more positions in Primary Care

\*Includes preliminary positions

# **2024 Main Residency Match Snapshot ARIZONA**

The 2024 Main Residency Match (MRM) was completed on March 15. New residents begin their core training in their matched hospital by July 1 and remain there, depending on their specialty, for 3 to 7 years.



Applicants Placed In Residency Training Programs in Arizona



Overall Positions
19 more positions since 2023



**Overall Positions Filled** 

0.1% increase since 2023

### **SPECIALTIES OF INTEREST**



56 Total Positions



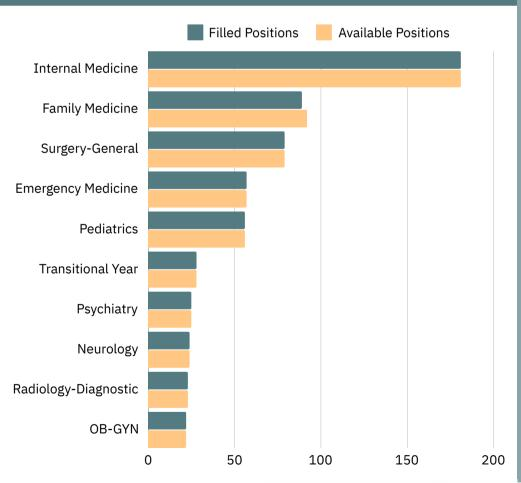
100% OB-GYN

positions filled
22 Total Positions



**181 Total Positions** 

## **TOP 10 MRM POSITIONS OFFERED/FILLED BY SPECIALTY**



APPLICANT TYPES IN ARIZONA PROGRAMS IN 2024

43.7% US MD Seniors

33.4% US DO Seniors

2.7% US MD Grads

2.9% US DO Grads

8% US IMGs

9.2% Non-US IMGs

#### **APPLICANT TYPE ABBREVIATIONS:**

US MD Seniors: A 4th-year medical student in a U.S. allopathic medical school accredited by the Liaison Committee on Medical Education (LCME) with a graduation date after July 1 in the year before the Match US DO Seniors: A 4th-year medical student in a U.S. osteopathic medical school accredited by the Commission on Osteopathic College Accreditation (COCA) with a graduation date after July 1 in the year before the Match

**US MD Grads:** Graduates of U.S. medical schools accredited by the LCME

**US DO Grads:** Graduates of U.S. medical schools accredited by the COCA

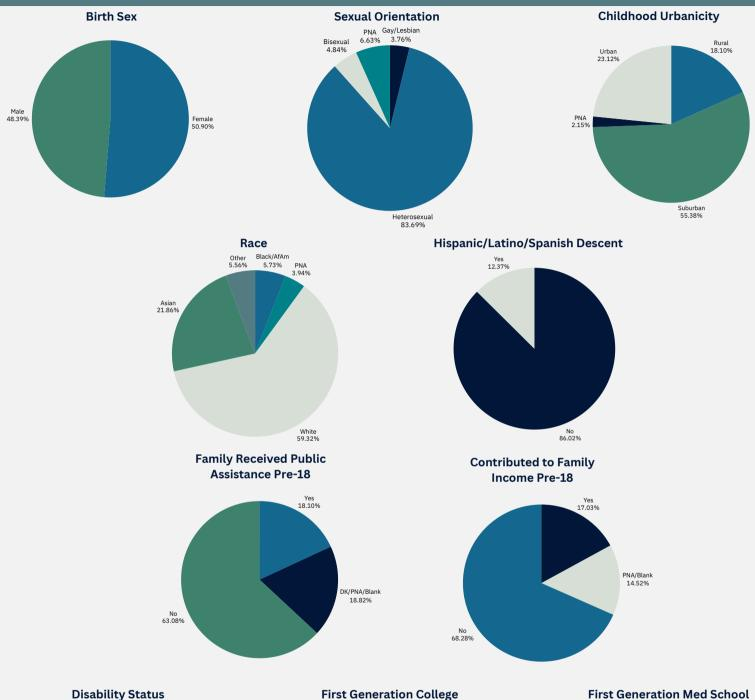
**US IMGS:** A U.S. citizen who attended an international medical school

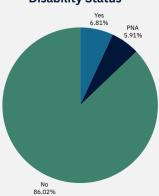
**Non-US IMGs:** A non-U.S. citizen who attended an international medical school



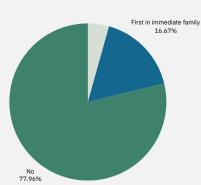
# **Matched Applicant Characteristics**

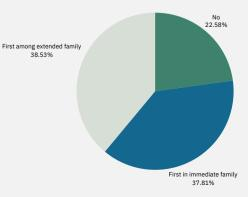
The below data is self-reported. Please note, not all applicants chose to respond and the NRMP has suppressed fields that did not meet minimum thresholds to protect confidentiality.





86.02%
Response Abbreviations
DK: Don't Know
PNA: Prefer Not to Answer
NA: Native American







# Specialties Matching Service® (SMS®)

The NRMP Specialties Matching Service® (SMS®) conducts matches for subspecialty fellowship positions. The first Fellowship Match was conducted in 1984. For the 2024 appointment year, the SMS provided services for 77 subspecialties in 22 separate matches.

# SMS Fellowship Matches 2024 Appointment Year is Largest in History 14,034 Applicants AN INCREASE OF 115 OVER 2023 14,169 Total Positions % Applicants Matched % Positions Filled Specialties filling at **Total Specialties** least 90% of positions 5-Year Trends (2020–2024)

APPLICANTS

**IMGs=International Medical Graduates** 

US MD Grads

# <sup>2</sup> FELLOWS

After medical school, physician learners, or residents, complete a residency in a core specialty. Some residents may then seek additional training in a subspecialty or fellowship program. Interested eligible individuals can then apply to subspecialties or fellowships and register for the appropriate match.

To participate in a Specialties Matching Service® Fellowship Match, prior to the start of training, an applicant must have completed all training required for the position, must meet all requirements for entry into graduate medical education (GME) as prescribed by the appropriate organization, and any additional eligibility requirements provided by the sponsoring institution (e.g., a teaching hospital).

# FELLOWSHIP MATCHES

**Colon and Rectal Surgery Emergency Medicine Epilepsy and Clinical Neurophysiology** Female Pelvic Med & Reconstructive Surgery Hand Surgery **Headache Medicine** Larvngology **Medical Genetics Medicine and Pediatrics Specialties Pain Medicine Pathology Pediatric Surgery Psychiatry** Radiology **Rehabilitation Medicine** Spinal Cord Injury Medicine **Sports Medicine Surgical Critical Care** Surgical Oncology **Thoracic Surgery** Vascular Neurology **Vascular Surgery** 

# **2024 Specialties Matching Service Snapshot ARIZONA**

The data for the 2024 NRMP Specialties Matching Service® (SMS®) was conducted in 2023 and early 2024. New residents generally begin their fellowship training in their matched hospital by July 1.

183

Applicants Placed In Fellowship Training Programs in Arizona





### **SPECIALTIES OF INTEREST**



100%
Cardiovascular Disease
positions filled

**10 Total Positions** 

50% Infectious Disease positions filled

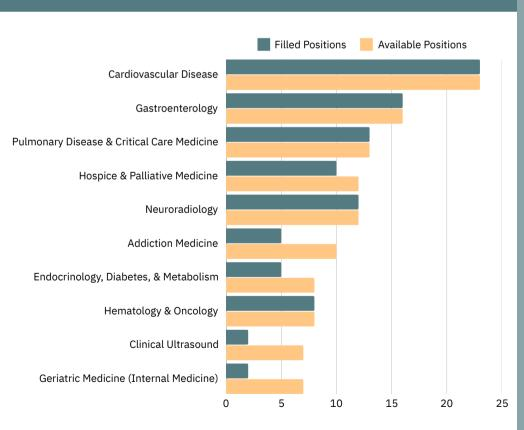
**6 Total Positions** 

54.5% Women's Health positions filled

23 Total Positions

11 Total Positions

# TOP 10 SMS POSITIONS OFFERED/FILLED BY SPECIALTY



### APPLICANT TYPES IN ARIZONA PROGRAMS IN 2024

44.8% US MD Grads

25.1% US DO Grads

11.5% US IMGs

18.6% Non-US IMGs

#### **APPLICANT TYPE ABBREVIATIONS:**

US MD Seniors: A 4th-year medical student in a U.S. allopathic medical school accredited by the Liaison Committee on Medical Education (LCME) with a graduation date after July 1 in the year before the Match US DO Seniors: A 4th-year medical student in a U.S. osteopathic medical school accredited by the Commission on Osteopathic College Accreditation (COCA) with a graduation date after July 1 in the year before the Match

**US MD Grads:** Graduates of U.S. medical schools accredited by the LCME

**US DO Grads:** Graduates of U.S. medical schools accredited by the COCA

**US IMGS:** A U.S. citizen who attended an international medical school

**Non-US IMGs:** A non-U.S. citizen who attended an international medical school

